



We Belive IN YOUR TRUST

Harshyam Techno






luxury

Luxury goods are products that are not essential but are highly desired and associated with wealthy or affluent people. They are bought for several reasons: to support self-worth and status, or for the product's quality and craftsmanship.

luxurious


luxury is very expensive while luxurious is enjoying pleasures of luxury.





The Design Wall in the lift has a luxurious and unique design. It is, by itself, a piece of art. The standard model is a rear-irradiated white wall of acrylic glass. But by choosing one of our carefully selected designs, you can really make a statement and express your personality. Our designs are picked from some prominent Scandinavian designers and artists. The options evolve over time.


Quality in every detail



A high quality product is a lifetime investment. You can love it and use it every day, year after year, and it will just evolve with you throughout life. High quality is also timeless; the product will remain up-to-date while other trends come and go.

The Harshyam techno Home Lift is designed with turkey quality at its core. turkey has a heritage of recognized design, safe products and top quality. All of this is also true for the Harshyam techno Home Lift. By designing every detail with care, we have produced a product with a fantastic finish that is reliable and has a long lifetime. Harshyam techno Home Lift has one of the lowest maintenance costs on the market.

Harshyam Techno Home Lift

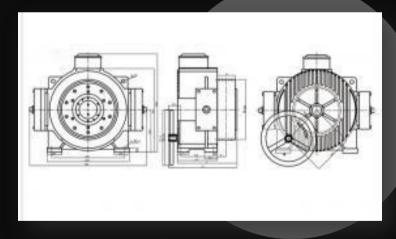


All bracket are 5mm HR material, **Pre-treatment** seven tank and Micron minimum 25 process PHOSPATING coating **Powder** minimum thickness 60-80 Micron



GUIDE RAIL 5mm to

16mm



Permanent Magnetsynchronous Gearless Machine

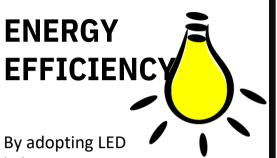
Optional AC 220V rectifier for brake. Braking mode is suitable for overspeedprotection device.

Rated speed Max 0.50 m/s TO 1.50 m/

IMPROVE D RIDING COMFORT

Motor control and vibration -absorbing type guide shoes provide a quiet and smooth ride.

Harshyam Techno Home Lift




By adopting LED lighting for all ceiling designs, energy consumption is reduced and service life is prolonged compared with fluorescent lighting.

AUTOMATIC TURN-OFF OF CAR LIGHTING AND FAN

When the elevator is id le, the lighting and ventilation fan in the elevator are automatically turned off to conserve energy. Energy consumptionis reduced by adopting led lighting for the ceiling and shortening the time until the lighting and fan turn off.

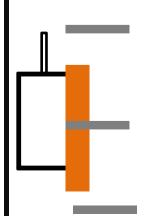
DOOR SIGNAL WITH MULTI-BEAM DOOR SENSOR

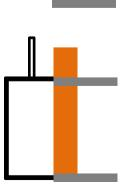


Door signal that
Tells when the
door is going
to close for
Enhanced safety,
The door signal
flashes
to notify passengers
When the door is
starting to close

Automatic rescue device for power failure

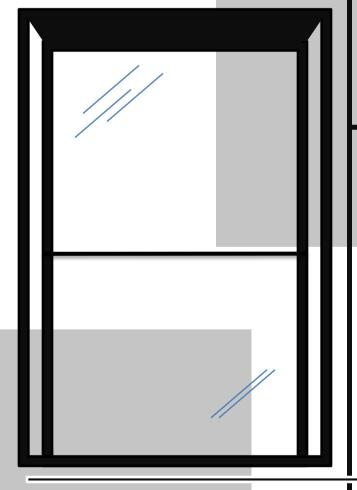
When a power failure is detected, the drive power supply switches over to battery power, and the elevator automatically moves to the nearest floor and releases the passengers.

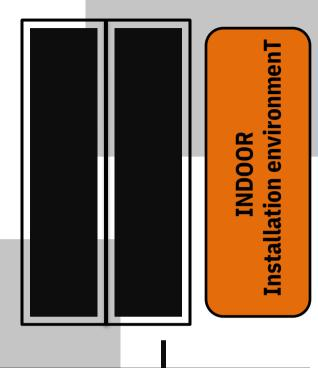




Harshyam Techno Home Lift

CAR HEIGHT
Minimum
2200 to
3000 mm





Type of lift Home lift intended for installation in private homes.

Door Height
Minimum
2000 to 2400mm

Harshyam Techno Home Lift



CONTROL FROM CARRIER CONTROL PANEL



Hold to run For installations outside touch operation

(press one time)













Warranty

Harshyam Techno
Home Lift comes
with a 12 months
warranty.
The screw and nut
assembly has a
10 year warranty.

Number of 2 to 6 floors floors

Installation

The Harshyam techno
Home Lift can be installed
in
just a few days
(under normal conditions),
so interruption to your
daily life is minimal during
the installation.

TRAVEL HEIGHT
250 -15000

millimeter

Harshaym Techno Home Lift	
FUNTIONS	
AUTOMATIC RETURN FUNTION	Floor After all the calls have been served, the elevator will return to the stand by
INTELLIGNET OPERATION SECURITY	This function allows controlled access to certain floors by means of a password or other security system.
HOMING OPERATION	When a dedicated button is pressed, the other registered destinations are cancelled and the elevator goes directly to the specified floor. When it is necessary to use the elevator in an emergency.
INTERPHONE SYSTEM	An interphone system is provided for emergency communication between the elevator and the master unit in the supervisory panel, etc.
FLOOR LOCK-OUT OPERATION	Specific service floors can be locked –out by activating a switch
DOOR NUDGING OPERATION	When the door has been open for a certain period of time, a buzzer sounds and the door forcibly closes.
ABNORMAL SPEED PROTECTIO N FUNCTION	In the event that the elevator is moving downwards at an abnormally high speed, the brakes will be automatically engaged and the elevator will cease operation.
OUT OF DOOR – OPEN ZONE ALARM	In the event that the elevator stops out of the door-open zone of a selected floor, doors will not open, and an alarm will be sounded in the elevator.
RESCUE	When the elevator stops out of the door-open zone, it will move to the nearest floor at slow speed to release passengers.
OPERATION	In the event of a power failure, this emergency supply allows the operation of a light, fan and alarm bell.
BATTERY INDEPENDENT	For this system, the stop floor is manually set by an attendant, such as in a department store.

A piece of new art

In addition to the standard white Design Wall the following different patterns and pictures are available as option.

Design Wall



Flooring





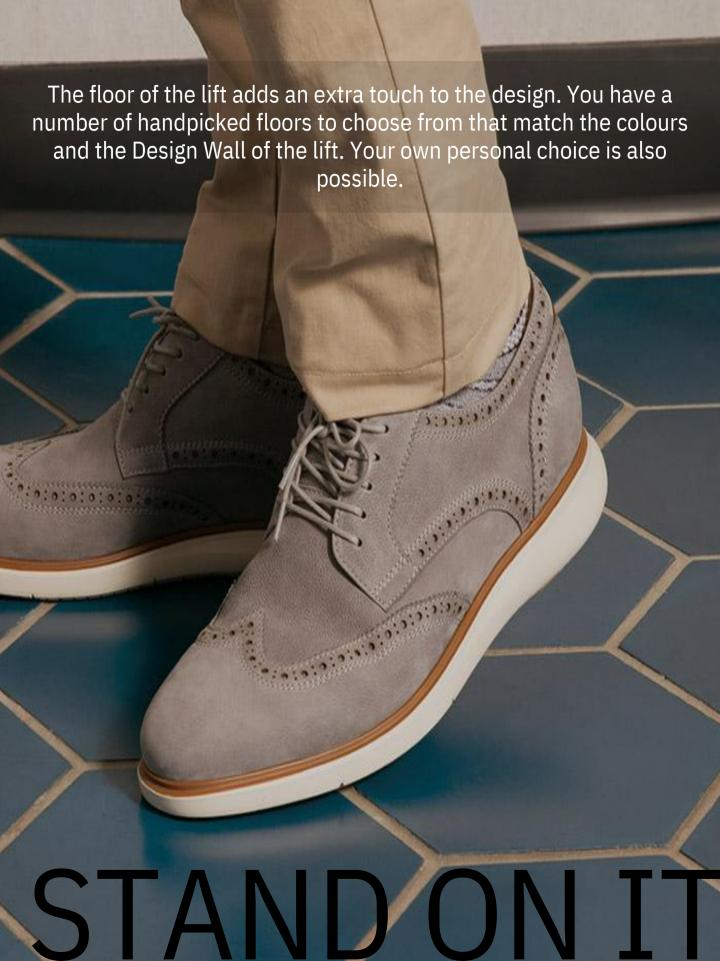


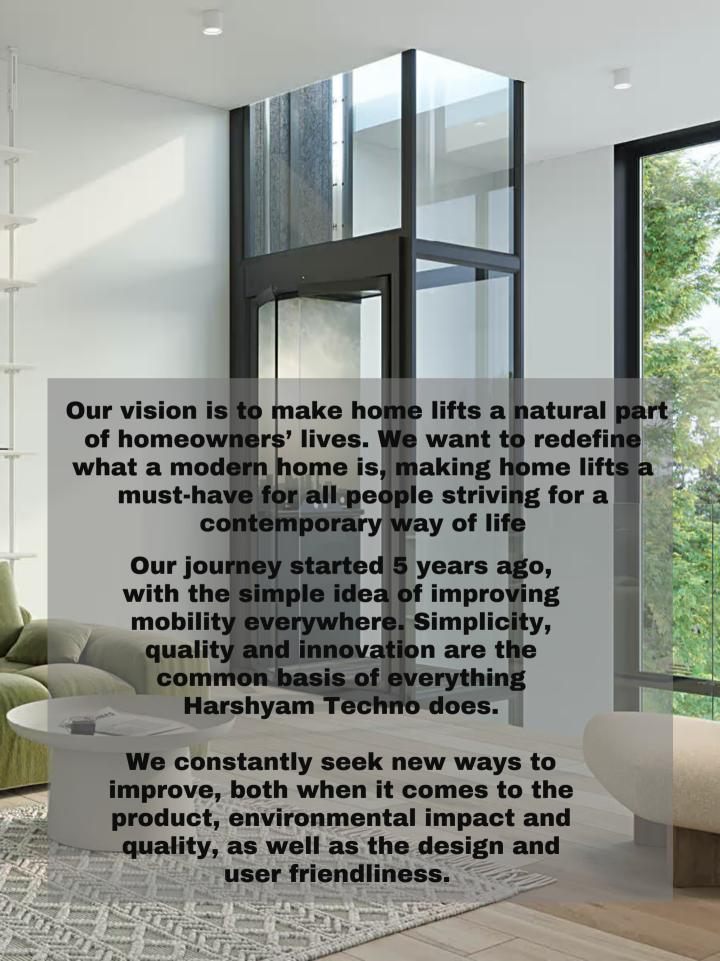
The walls of the lift can be either covered or of clear or tinted glass. The walls, frames and doors can be painted in different coloursto fit your personal style

CAR 3 SIDE WALLS AND CAR DOOR	Stainless steel hairline
	Colored Stainless steel hairline (Gold, Bronze,
	Black) Stainless steel mirror finish
	Colored Stainless steel mirror (Gold, Bronze, Black)
	Stainless steel non-directional hairline finish
	Decorated steel sheet
	Laminated plastic sheet (aluminum color)
	Rust proof painted steel
	Wooden finish material
	Wooden finish material
	Veneer finish sheet
	Glass material
SILL	Extruded hard aluminum Stainless steel
	Round typeStainless steelDiameter : 32 mm hairline
HANDRAIL	FlatStainless steel
	typehairlineWidth: 50 / 90 mm
	Aluminum Width: 50 / 90 mm
	Dot-matrix indicator (OPV/D) Vertical LCDindicator(OPV/L)(white, black, blue) Without indicator
OPERATING PANEL	Horizontal
	Dot-matrix indicator
	Dot-matrix indicator
	Horizontal for wheelchair Without indicator
OPERATING PANEL COVER PLATE	Stainless steel hairline / mirror finish plate
	Glass / acrylic material plate
OPERATING	Stainless steel hairline / mirror finish / plastic finish

PANEL COVER PLATE

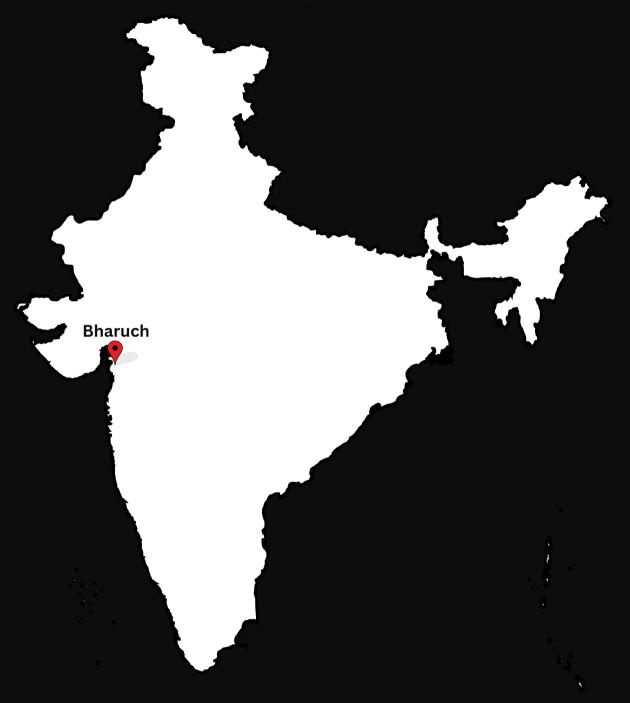
Touch system





Harshyam Techno

The leading home lift



- Head Office: 111/1,GIDC Phase 2, b/h Anand Restaurant,beside Lalji mulji Transport, GIDC, Bharuch, Gujarat 392012
- Shyam Patel (+91 9574471228,+91799054571228)

 $_{igsqc}$ harshyamtechno41@gmail.com